This report contains point-in-time analyses that are up-to-date as of 10pm on the date listed. The information in this report *includes inmates who were sentenced for their crime(s)* in Vermont in-state and out-of-state facilities. See below and the next page for an explanation of the information contained in this report.

Risk to Reoffend:

The VT DOC utilizes the Ohio Risk Assessment System (ORAS) to determine an offender's risk to reoffend or commit another crime. This measure is used for inmates being housed in correctional facilities and those under community supervision. The department uses the following instruments:

Prison Intake Took (PIT):

Provided to all inmates sentenced to a year or longer in a correctional facility. Informs risk reduction programming (RRP) eligibility. 4 levels of risk, with scores varying by gender: Low, Moderate, High, Very High

Community Supervision Tool (CST):

Administered to offenders under community supervision: within 2 weeks of intake, 3 months after release from incarceration to community supervision, and/or annually and/or upon significant changes in community status. 4 levels of risk, with scores varying by gender: Low, Moderate, High, Very High

Reentry Tools:

Administered to inmates sentenced to a year or longer. Provided within 6-8 weeks before being released to the community. 3 levels of risk, with scores varying by gender: Low, Moderate, High

Violent Crime Status:

Page 1 of 4

Offenders convicted of one or more statutorily listed offenses outlined in 13 VSA §5301 are deemed to have committed a violent crime, referred to as "listed" in our system. Examples of violent (or listed) crimes include but are not limited to: murder, aggravated assault, sexual assault, burglary, driving under the influence, sale or delivery of illicit drugs. This report uses the "listed" crimes as proxy for violent crimes.

Due to the nature of these crimes, special consideration toward victims is required in release decision making. Committing a violent crime does not always directly correlate with an offender's risk to reoffend.

VT Department of Corrections: Sentenced Inmates- Violent Crime & Risk Report 3/13/2020

This report contains point-in-time analyses that are up-to-date as of 10pm on the date listed. The information in this report *includes inmates who were sentenced* for their crime(s) in Vermont in-state and out-of-state facilities. Along with the information from the previous page, see below for an explanation of the information contained in this report.

Booking Statuses:

The following list describes the booking status for inmates housed in VT correctional facilities (either in-state or out-of-state). Booking Status indicates the person's circumstance relative to their court case.

Sentenced Statuses:

- Sentenced: convicted of crime(s)

-Sentenced/Detained: convicted of crime(s) and held pre-trial for other crime(s) -Sentenced W/Hold: convicted of crime(s) and held for US Marshals or other jurisdiction -Sentenced/Detained W/Hold: (rare) convicted of crime(s), held pre-trial for other crime(s), and held for US Marshals or other jurisdiction

Detained Statuses:

-Detained: awaiting conviction for crime(s) -Detained W/Hold: awaiting conviction for crime(s) and held for US Marshals or other jurisdiction

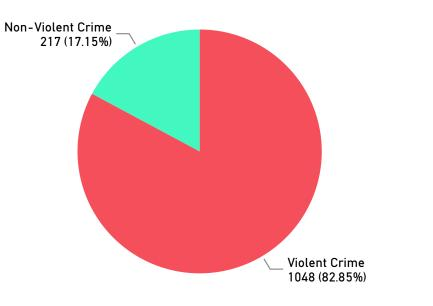
Hold Status:

-Hold: being held for US Marshals or other jurisdiction

NOTE: Inmates in each booking status are considered in the custody of the Commissioner of Corrections. The Commissioner has authority to make release decisions for inmates with a "sentenced only" booking status consistent with the law and taking public safety into consideration. All other booking statuses require action by another authority (e.g. the court), to release a person from incarceration.

VT Department of Corrections: Sentenced Inmates- Violent Crime & Risk Report 3/13/2020*

Sentenced Inmates: Violent Crime Categorization (N=1,265)



1,265

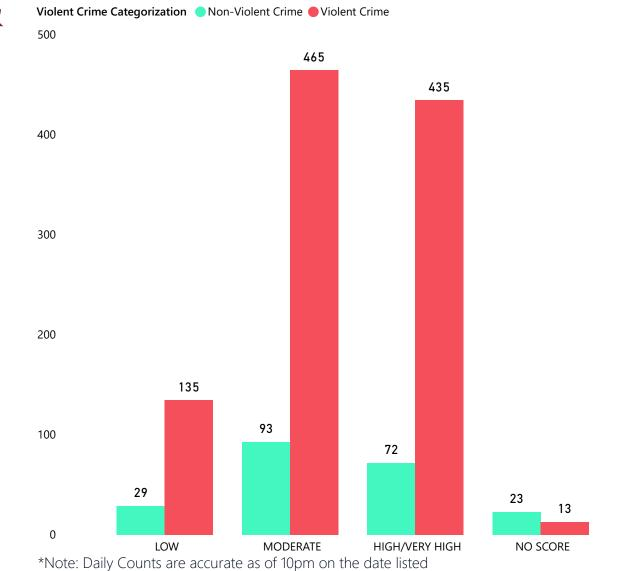
Total Sentenced Population

This includes:

- 1,129 Sentenced only inmates
- 82 Sentenced & Detained for other crime(s)
- 52 Sentenced w/Hold for US Marshals/Other State
- 2 Sentenced & Detained w/Hold

Sentenced Inmates: Violent Crime Categorization by Risk to Reoffend (N=1,265)**

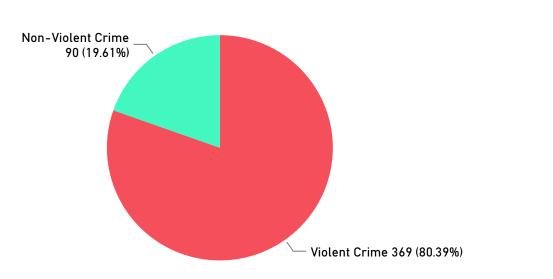
Page 3 of 4



**Risk to Reoffend information includes sentenced only inmates who have a risk assessment completed for their current arrest. *High* and *Very High* categories were combined for cohesion across risk assessment tools. Individuals with No Score either do not qualify to be tested or do not yet have one due to the timing of their incarceration. See page 2 of this report for a description of Risk to Reoffend measures utilized by the DOC.

VT Department of Corrections: Sentenced Only Inmates Past Minimum Release Date- Violent Crime & Risk Report 3/13/2020*

Sentenced Inmates Past Minimum Release: Violent Crime Categorization (N=459)



459 Sentenced only (no detained, hold status) inmates were housed past their minimum release date

These were derived from:

1,639 Total inmate population (includes in-state & out-of-state)

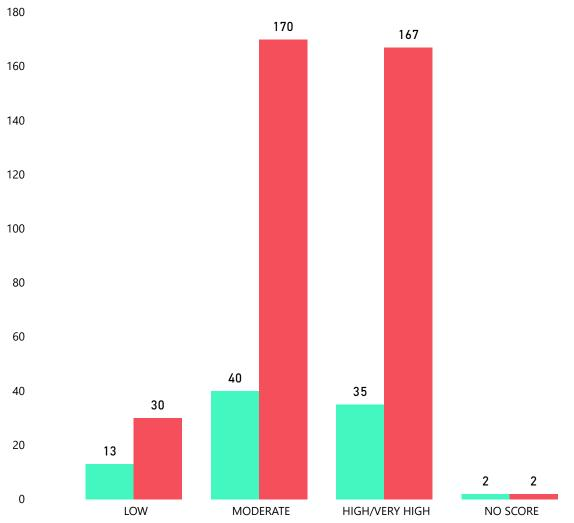
1,265 Total inmates with a sentenced status

1,129 Sentenced only inmates (no detained, hold status)

459 Sentenced only inmates housed past minimum release

Page 4 of 4

Violent Crime Categorization 🔵 Non-Violent Crime 🛑 Violent Crime



*Note: Daily Counts are accurate as of 10pm on the date listed

**Risk to Reoffend information includes sentenced only inmates who have a risk assessment completed for their current arrest. *High* and *Very High* categories were combined for cohesion across risk assessment tools. Individuals with No Score either do not qualify to be tested or do not yet have one due to the timing of their incarceration. See page 2 of this report for a description of Risk to Reoffend measures utilized by the DOC.