# Population Report 6/30/2020

This report contains point-in-time analyses that are up-to-date as of 10pm on the date listed. The information in this report includes <u>all Vermont inmates</u> <u>housed at in-state and out-of-state facilities</u>. See below and the next page for an explanation of the information contained in this report.

# **Booking Statuses:**

The following list describes the booking status for inmates housed in VT correctional facilities (either in-state or out-of-state). Booking Status indicates the person's circumstance relative to their court case.

#### **Sentenced Statuses:**

- Sentenced: convicted of crime(s)

-Sentenced/Detained: convicted of crime(s) and held pre-trial for other crime(s)

-Sentenced W/Hold: convicted of crime(s) and held for US Marshals or other jurisdiction

-Sentenced/Detained W/Hold: (rare) convicted of crime(s), held pre-trial for other crime(s), and held for US Marshals or other jurisdiction

#### **Detained Statuses:**

-Detained: awaiting conviction for crime(s)

-Detained W/Hold: awaiting conviction for crime(s) and held for US Marshals or other jurisdiction

#### **Hold Status:**

Hold: being held for US Marshals or other jurisdiction

NOTE: Inmates in each booking status are considered in the custody of the Commissioner of Corrections. The Commissioner has authority to make release decisions for inmates with a "sentenced only" booking status consistent with the law and taking public safety into consideration. All other booking statuses require action by another authority (e.g. the court), to release a person from incarceration.

# Population Report 6/30/2020

This report contains point-in-time analyses that are up-to-date as of 10pm on the date listed. The information in this report includes <u>all Vermont inmates housed at</u> <u>in-state and out-of-state facilities</u>. Along with the information from the previous page, see below for an explanation of the information contained in this report.

# **Crime Types**

Inmates are classified into different Crime Types based on the most serious crime for which they are sentenced, detained, or held. For example, 01:Fel./Serious. The number (e.g., 01) indicates the severity of the crime ranked from 01-11 from most severe to least severe. Next, the Crime Type displays whether the most serious crime was a felony (Fel.) or misdemeanor (Misd.). Finally, the category of crime is provided (e.g., Serious). See below for examples of each Crime Type. Each inmate is counted once in the crime type data.

#### **Crime Type Examples:**

01:Fel./Serious: Aggravated Assault, Aggravated Sexual Assault, Murder

**02:Fel./Person:** Assault and Robbery, Lewd and Lascivious **03:Fel./Property:** Burglary Occupied, Grand Larceny, Arson

**04:Fel./Drug:** Dealing, Trafficking, Possession and Sale

05:Fel./MotorV: DUI 3 or more

**06:Fel./Other:** Obstruction of Justice, Fugitive

**07:Misd./Person:** Domestic Assault, Simple Assault

**08:Misd./Property:** Unlawful Trespass, Retail Theft

**09:Misd./Drug:** Possession of drugs

**10:Misd./MotorV:** Careless and Negligent Operation **11:Misd./Other:** Violations Conditions of Release

# **Vermont Correctional Facilities**

See below for a list of Vermont's Correctional Facilities, their location, and capacity.

#### <u>Chittenden Regional Correctional Facility (CRCF):</u>

**Location:** South Burlington, VT; Capacity: 177

### Marble Valley Regional Correctional Facility (MVRCF):

Location: Rutland, VT; Capacity: 118

#### **Northeast Correctional Complex (NECC):**

Location: St. Johnsbury, VT; Capacity: 219

### **Northern State Correctional Facility (NSCF):**

**Location:** Newport, VT; Capacity: 433

#### **Northwest State Correctional Facility (NWSCF):**

Location: Swanton, VT; Capacity: 255

### **Southern State Correctional Facility (SSCF):**

**Location:** Springfield, VT; Capacity: 377

### <u>Tallahatchie County Correctional Facility (TCCF):</u>

**Location:** Tallahatchie, MS; **Contract Capacity:** 350

Out-of-state facility

# Population Report 6/30/2020\*

### Crime Type by Booking Status (N=1,407)

Crime Type	Detained	Hold	Sentenced	Total
01:Fel./Serious	211	3	695	909
02:Fel./Person	21		92	113
03:Fel./Property	24	2	154	180
04:Fel./Drug	10	3	33	46
05:Fel./MotorV	5		30	35
06:Fel./Other	7	1	24	32
07:Misd./Person	12		30	42
08:Misd./Property	3		3	6
10:Misd./MotorV	2		2	4
11:Misd./Other	1	1	2	4
Uncategorized	1	35		36
Total	297	45	1065	1407

Crime Type Examples:

01:Fel./Serious: Aggravated Assault, Aggravated Sexual Assault, Murder

VT in-state population

Total VT incarcerated

VT out-of-state

population

population

02:Fel./Person: Assault and Robbery, Lewd and Lascivious 03:Fel./Property: Burglary Occupied, Grand Larceny, Arson

04:Fel./Drug: Dealing, Trafficking, Possession and Sale

05:Fel./MotorV: DUI3 or more

06:Fel./Other: Obstruction of Justice, Fugitive

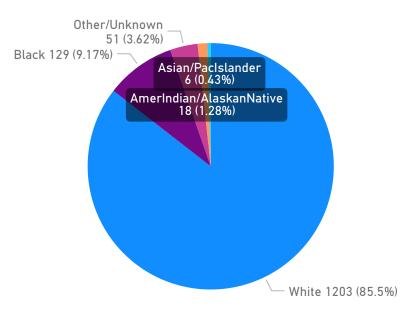
07:Misd./Person: Domestic Assault, Simple Assault 08:Misd./Property: Unlawful Trespass, Retail Theft 09:Misd./Drug: Possession of drugs 10:Misd./MotorV: Careless and Negligent Operation 11:Misd./Other: Violations Conditions of Release

1,500

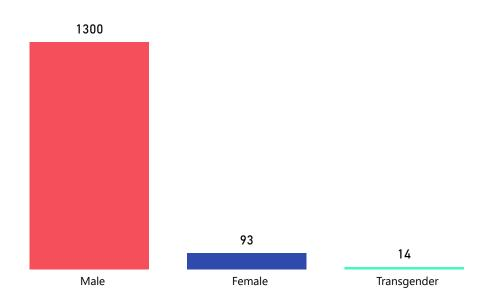
1,000

500

### Incarcerated Population by Race (N=1,407)



### Incarcerated Population by Gender (N=1,407)



\*Note: Daily Counts are accurate as of 10pm on the date listed

# Population Data by Age 6/30/2020\*

### Correctional Facility by Age (N=1,407)

Facility	<18	18-29	30-39	40-49	50-59	60-69	70+	Total
CRCF	1	23	43	15	8	4		94
MVRCF		28	44	20	13	4		109
NECC		29	36	34	13	3	1	116
NSCF		93	138	92	42	10	3	378
NWSCF		54	72	28	23	4	3	184
SSCF		71	86	50	49	24	21	301
TCCF		22	60	57	57	29		225
Total	1	320	479	296	205	78	28	1407

#### **DOC Correctional Facilities Key:**

CRCF = Chittenden Regional Correctional Facility;

MVRCF = Marble Valley Regional Correctional Facility;

NECC = Northeast Correctional Complex;

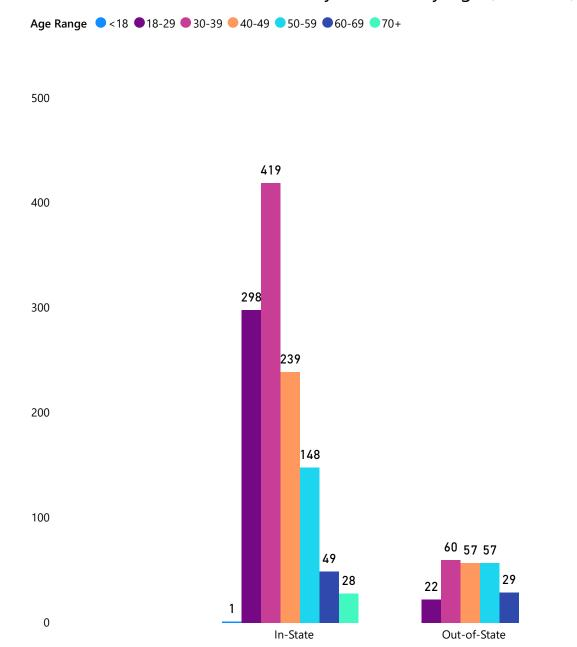
NSCF = Northern State Correctional Facility;

NWSCF = Northwest State Correctional Facility;

SSCF = Southern State Correctional Facility

TCCF = Tallahatchie County Correctional Facility (Mississippi)

## Correctional Facility Location by Age (N=1,407)



\*Note: Daily Counts are accurate as of 10pm on the date listed