This report contains longitudinal MAT information since September 2018 after Act 176 was fully implemented in Vermont in-state correctional facilities. Pages 1-5 deliver context and explanation for the data included.

Act 176 (hyperlinked here), effective July 1, 2018, directs Vermont correctional facilities to provide medication-assisted treatment (MAT) to incarcerated individuals receiving MAT prior to entering a correctional facility for as long as medically necessary. Additionally, the law requires that Vermont correctional facilities assess and commence buprenorphine-specific MAT if it is deemed medically necessary by a provider authorized to prescribe buprenorphine. That the incarcerated individual shall be authorized to receive the medication as soon as possible and for as long as medically necessary. Lastly, the law requires correctional facilities to transfer incarcerated individuals from buprenorphine to methadone if methadone is determined to be medically necessary by a provider authorized to prescribe methadone and the individual elects to do so.

As of 03/03/2023 the Vermont Department of Corrections (VT DOC) signed a new contract with CoreCivic at Tallahatchie County Correctional Facility (TCCF) that includes continuing care with buprenorphine specific MAT.

Prior to being sent out of state, the VT DOC conducts a comprehensive physical, mental and substance use disorder screening and assessment of each potential out of state candidate. Only those who are determined to be stable in all of their somatic, substance use and psychological treatment plans are considered for transport to TCCF.

The VT DOC CoreCivic/TCCF contract does not include the induction or continuation of methadone specific MAT or buprenorphine induction.

This report does not include individuals on MAT who are housed at TCCF as all VT DOC Health Services reports only include those housed in-state who are under the purview of the VT DOC's medical contractor.

This report contains longitudinal MAT information since September 2018 after Act 176 was fully implemented in Vermont in-state correctional facilities. Pages 1-5 deliver context and explanation for the data included.

#### An individual may receive MAT upon entering a correctional facility via the following clinical determinations:

Upon intake, having a verified community prescription and electing to continue the medication (Community Prescriber).
At any time, requesting assessment and consideration of MAT, and being found medically eligible and consenting to treatment (DOC Inducted).

In this report, "MAT Treatment Type" is presented as follows:

1) "Community Prescriber": Newly incarcerated individuals who, upon intake, have a verified community prescription and elect to continue the medication. 2) "DOC Inducted": Incarcerated individuals who request assessment and consideration of MAT and who are found medically eligible and consent to treatment.

3) "Maintained in the Facility (Community Prescriber)": Incarcerated individual from group 1 ("Community Prescriber") who continue receiving treatment initiated through a verified community prescription.

<u>4) "Maintained in the Facility (DOC Inducted)"</u>: Incarcerated individual from <u>group 2 ("DOC Inducted")</u> who continue receiving treatment.

Individuals can receive MAT at some point each month, but this *does not* mean they had received MAT throughout the entire month or throughout the entire reporting period.

This report contains longitudinal MAT information since September 2018 after Act 176 was fully implemented in Vermont in-state correctional facilities. Pages 1-5 deliver context and explanation for the data included.

### The VT DOC provides access to the following Food and Drug Administration (FDA)-approved medications:

• <u>Buprenorphine</u>: medication approved by the FDA to treat Opioid Use Disorder (OUD) as MAT. Buprenorphine is an opioid partial agonist. It produces effects such as euphoria or respiratory depression at low to moderate doses. With buprenorphine, however, these effects are weaker than full opioid agonists such as methadone and heroin. When taken as prescribed, buprenorphine is safe and effective. Buprenorphine has unique pharmacological properties that help diminish the effects of physical dependency to opioids (e.g., withdrawal symptoms, cravings), increase safety in cases of overdose, and lower the potential for misuse.

• <u>Methadone</u>: medication approved by the FDA to treat OUD as a MAT, as well as for pain management. Methadone is a long-acting full opioid agonist, and a Schedule II-controlled medication. When taken as prescribed, methadone is safe and effective. Methadone, a long-acting opioid agonist, reduces opioid craving and withdrawal and blunts or blocks the effects of opioids.

• <u>Naltrexone</u>: medication approved by the FDA to treat both Alcohol Use Disorder (AUD) and OUD. Naltrexone is not an opioid, is not addictive, and does not cause withdrawal symptoms with stop of use. Naltrexone blocks the euphoric and sedative effects of opioids such as heroin, morphine, and codeine. Naltrexone binds and blocks opioid receptors and reduces and suppresses opioid cravings.

This report contains longitudinal MAT information since September 2018 after Act 176 was fully implemented in Vermont in-state correctional facilities. Pages 1-5 deliver context and explanation for the data included.

#### Discontinuing or Tapering MAT:

The DOC Healthcare Contractor has medical autonomy and would only choose to discontinue or taper a patient for medical necessity. When a patient requests a discontinuation or taper of MAT, they are provided counseling about health risks. See below for definitions of discontinuation, taper, and reasons for discontinuing or tapering MAT.

Note: Beginning July 2022, reasons for discontinuing or tapering MAT were recorded as required dropdown fields in the electronic health record. Prior to July 2022, these fields were recorded as an open text field, so the data were not able to be categorized to the extent described below (hence the need for the "Other" category).

Discontinuation: The prescription for MAT is terminated or suspended either by the provider or the patient themselves for one of the reasons listed below. If the patient wants to be re-assessed at a later date, meets criteria, and elects to participate, they can re-engage in MAT. Taper: The gradual reduction of the dose of MAT for one of the reasons listed below without the intent to completely terminate medication.

Reason for Discontinuation or Taper:

Medical Necessity: The provider may taper or discontinue a patient for their safety and wellbeing because of <u>contraindications</u> (other than diversion or sedation/impairment).

<u>Sedation/Impairment</u>: The provider becomes aware of drug-induced sedation and impaired function and tapers the patient's dose because of medical necessity (taper only).

Diversion: The misuse of MAT either by providing it to another person or holding/hoarding medication and the provider has determined, based on medical necessity, to discontinue or taper their medication.

Patient Request: The patient makes a verbal or written request to taper or discontinue MAT.

Other: This is used when there is insufficient/unclear documentation to categorize the reason the patient discontinued or tapered MAT (prior to July 2022).

## VT DOC: MAT Longitudinal Report 9/1/2018 - 12/31/2024

This report contains longitudinal MAT information since September 2018 after Act 176 was fully implemented in Vermont in-state correctional facilities. Pages 1-5 deliver context and explanation for the data included.

#### **Race/Ethnicity Data:**

In this report, race data are categorized as follows: -American Indian/Alaskan Native: "AmerIndian/ AlaskanNative" -Asian/ Pacific Islander: "Asian/ PacIslander" -Black or African American: "Black" -White: "White" -Some Other Race: "Other"

Some race categories are combined due to the low number of individuals who identify with these races. In some instances, individuals who identify as American Indian/Alaskan Native, Asian, Black or African American, Pacific Islander, and/or Some Other Race were combined and indicated "People of Color".

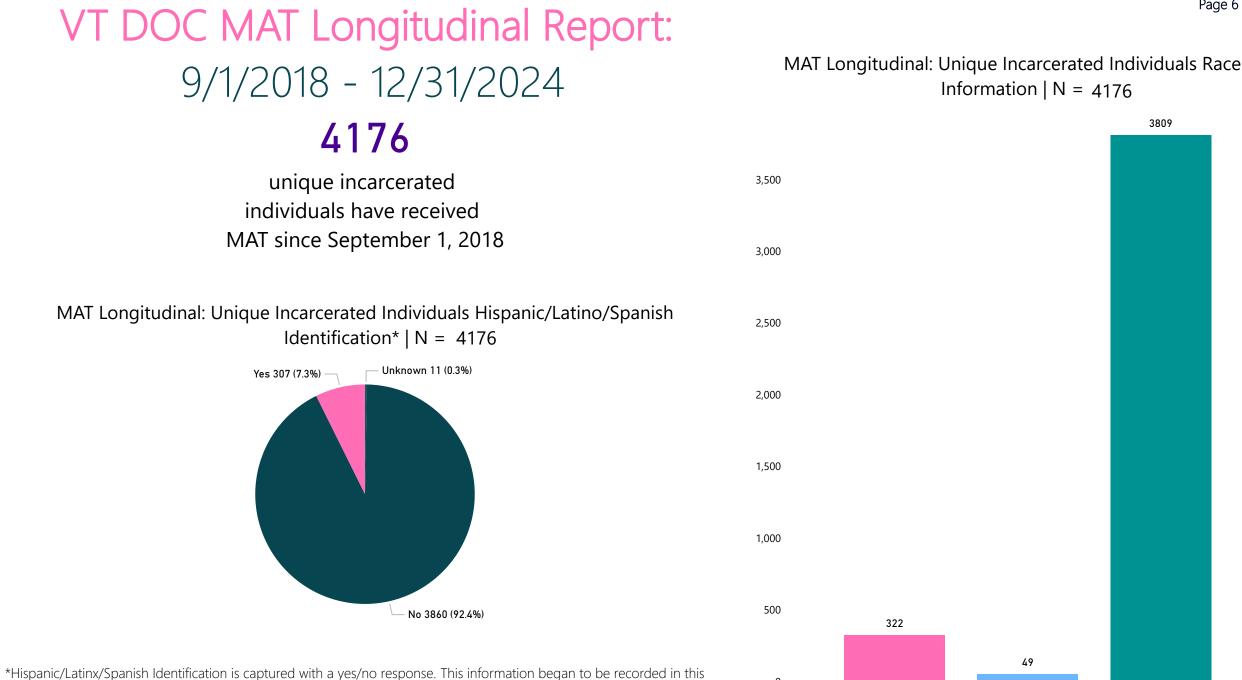
Hispanic, Latino, or Spanish Identification is captured with a separate yes/no response.

Both Race and Hispanic, Latino, or Spanish Identification require a selection.

#### **Gender Data:**

In this report, gender data are categorized as follows: -Cisgender Woman: ("Women") -Cisgender Man: ("Men") -Transgender Women: ("Transgender") -Transgender Man: ("Transgender") -Intersex: ("Intersex") -Other: Individuals who do not identify with any of the above gender categories ("Other")

NOTE: Transgender Women, Transgender Men, Intersex, and Other were combined into one category: "Transgender & Other" for this report due to low numbers of individuals who identify with these genders. For more information regarding Gender Identification, Care, and Custody for all Vermont incarcerated individuals (in-state and out-of-state), see DOC Directive 423.01: <u>Gender Identification, Care, and Custody (hyperlinked here)</u>.



manner beginning in August 2020 with unanswered fields defaulting to a "No" response.

#### Page 6 of 14

3809

White

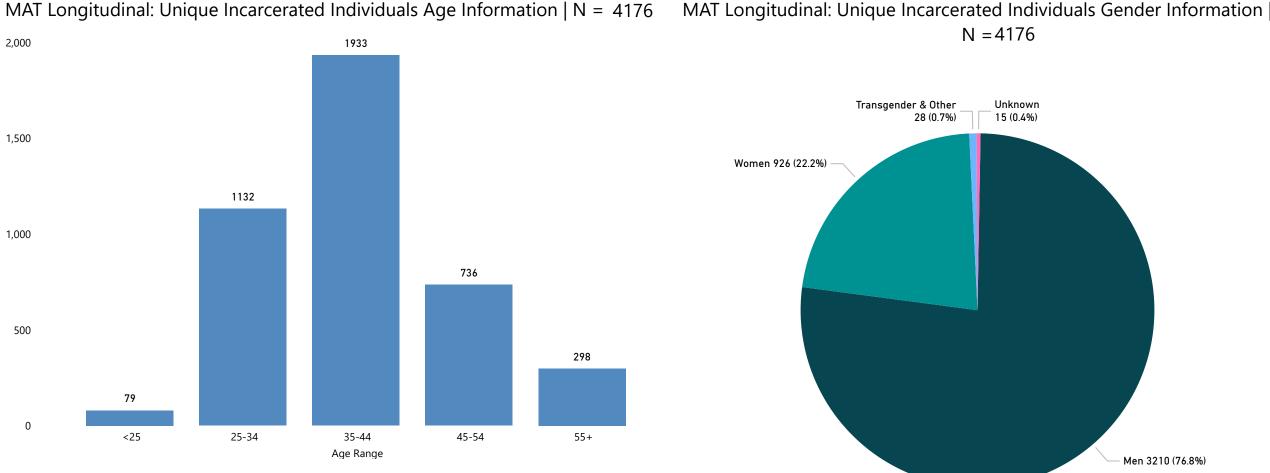
49

Unknown

0

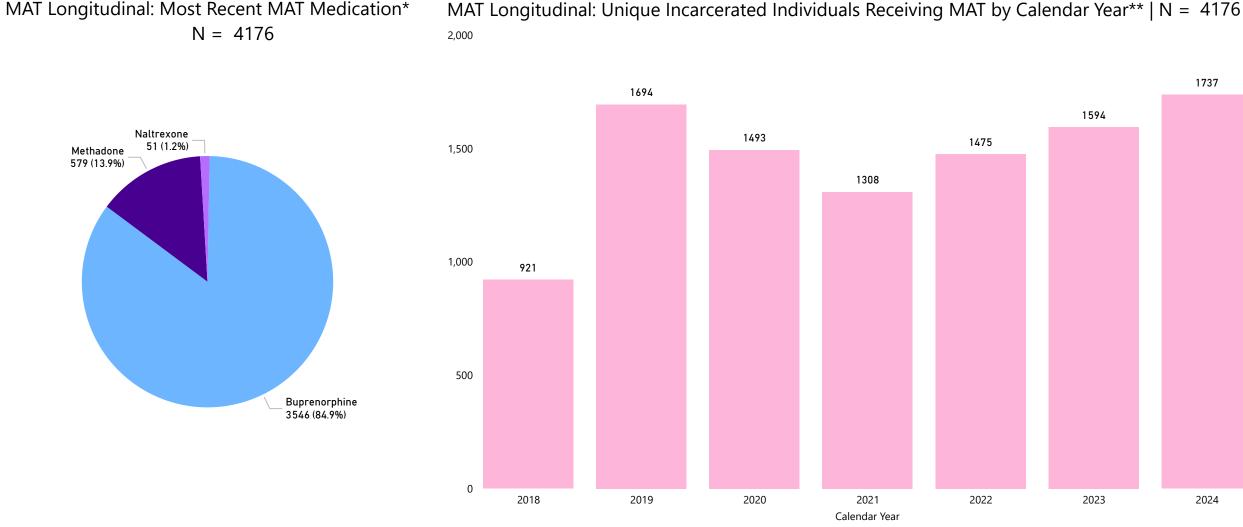
People of Color

## **VT DOC MAT Longitudinal Report:** 9/1/2018 - 12/31/2024



\*\*For incarcerated individuals, those aged 55+ are considered elderly due to early onset and more rapid progression of many chronic conditions when compared to the general population where 65+ is considered elderly. The figure above depicts this elderly incarcerated population with the category "55+".

## **VT DOC MAT Longitudinal Report:** 9/1/2018 - 12/31/2024



\*An individual may switch MAT medications throughout their treatment with the DOC. The most recent medication the individual received is recorded in this graphic.

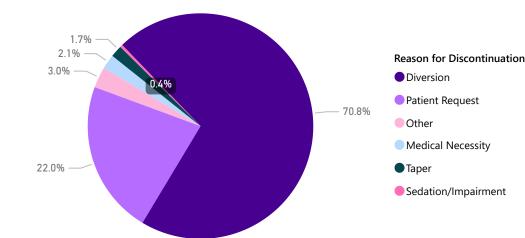
\*\*MAT reporting began September 1, 2018. See page 2 of the report for definitions of the MAT treatment types. Individuals who received MAT treatment for multiple calendar years are recorded for each year in which they received treatment.

Page 8 of 14

# VT DOC MAT Longitudinal Report: Discontinuations/Tapers 9/1/2018 - 12/31/2024

MAT Longitudinal: Reason for Discontinuation or Taper\* | N = 1063

unique individuals who received MAT have 697 (16.7%) discontinued or tapered their medication at some point since 9/1/2018.



\*An individual may discontinue MAT multiple times for different reasons. This figure represents the reasons MAT was discontinued, not the unique number of individuals who discontinued MAT.

Definitions (also found on page 4):

Discontinuation: The prescription for MAT is terminated or suspended either by the provider or the patient themselves for one of the reasons listed below. If the patient wants to be re-assessed at a later date, meets criteria, and elects to participate, they can re-engage in MAT.

Taper: The gradual reduction of the dose of MAT for one of the reasons listed below without the intent to completely terminate medication.

#### Reason for Discontinuation or Taper:

Medical Necessity: The provider may taper or discontinue a patient for their safety and wellbeing because of contraindications (other than diversion or sedation/impairment).

Sedation/Impairment: The provider becomes aware of drug-induced sedation and impaired function and tapers the patient's dose because of medical necessity (taper only).

Diversion: The misuse of MAT either by providing it to another person or holding/hoarding medication and the provider has determined, based on medical necessity, to discontinue or taper their medication.

Patient Request: The patient makes a verbal or written request to taper or discontinue MAT.

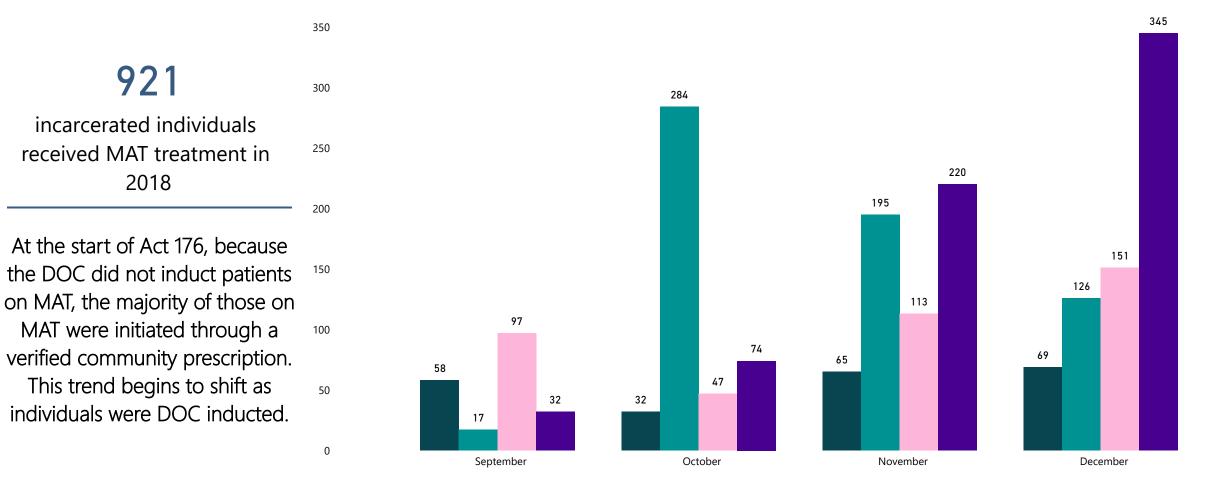
Other: This is used when there is insufficient/unclear documentation to categorize the reason the patient discontinued or tapered MAT (prior to July 2022).

The DOC Healthcare Contractor has medical autonomy and would only choose to discontinue or taper a patient for Medical Necessity (includes categories: medical necessity, sedation/impairment, diversion). When a patient requests a discontinuation or taper of MAT, they are provided counseling about health risks.

### VT DOC MAT Longitudinal Report by Calendar Year: 9/1/2018-12/31/2018

2018: MAT Treatment Type by Month\* | N = 921

MAT Treatment Type Community Prescriber ODC Inducted Maintained in Facility (Community Prescriber) Maintained in Facility (DOC Inducted)



## VT DOC MAT Longitudinal Report by Calendar Year: 1/1/2019-12/31/2019

2019: MAT Treatment Type by Month | N = 1694

MAT Treatment Type Community Prescriber ODC Inducted Maintained in Facility (Community Prescriber) Maintained in Facility (DOC Inducted)

500 incarcerated individuals received MAT treatment in 2019 400 With the exception of the 316 314 unexplainable anomalies of January 300 and February: • Of those beginning MAT each month, 52% had a prescription 204 200 from a Community Prescriber and 48% were DOC Inducted. • The majority of those receiving 100 MAT each month were Maintained in Facility (Community Prescriber or DOC Inducted). 0

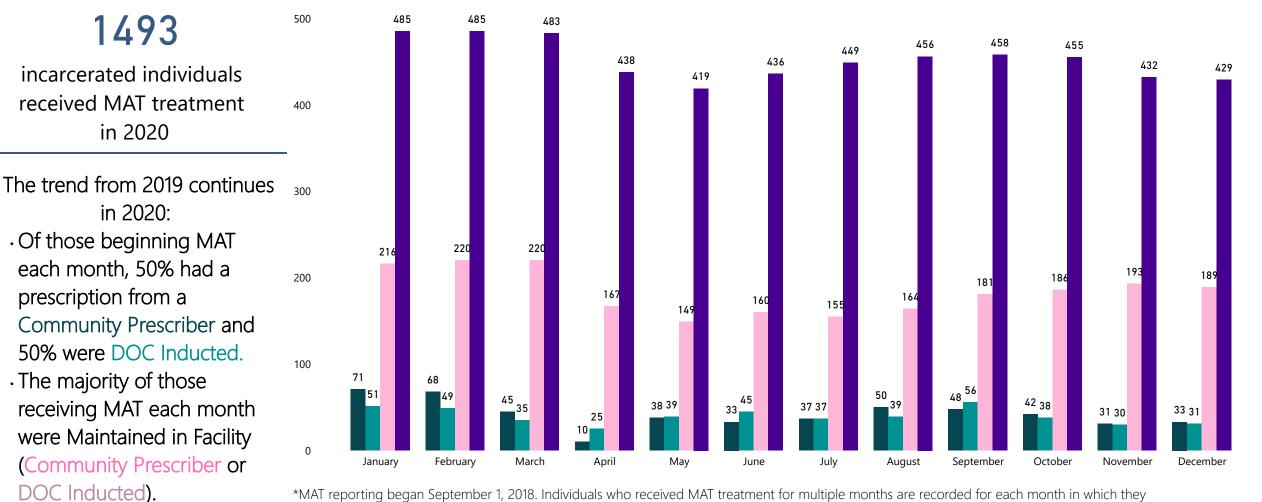
1694

493 479 478 455 451 205 190 58**68** 72 59 56 <sup>53</sup>45 <u>ر</u> 53 54 51 43 42 February March September October January April May June July August November December

## VT DOC MAT Longitudinal Report by Calendar Year: 1/1/2020-12/31/2020

2020: MAT Treatment Type by Month\* | N = 1493

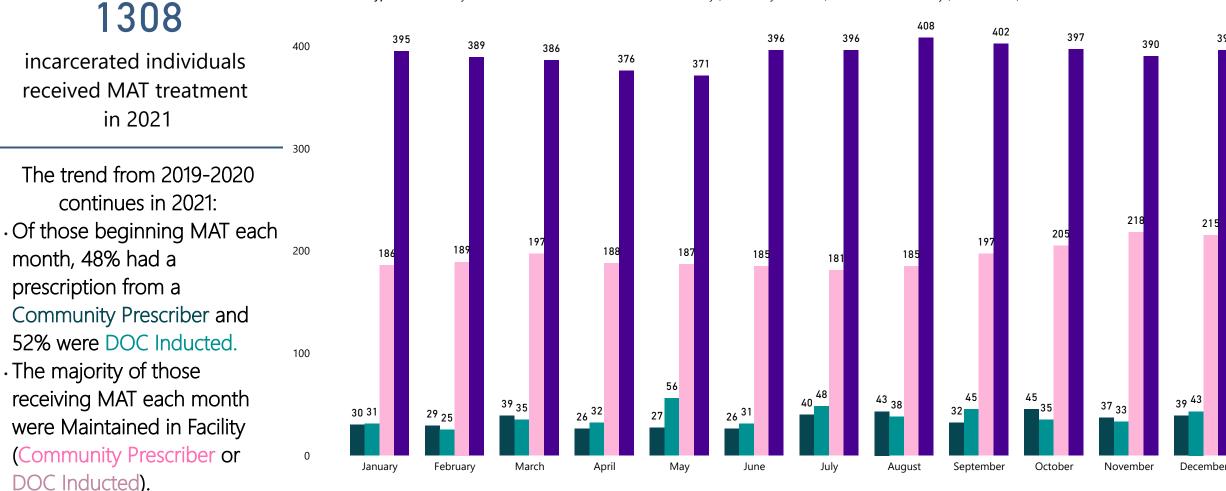
MAT Treatment Type Community Prescriber ODC Inducted Maintained in Facility (Community Prescriber) Maintained in Facility (DOC Inducted)



## VT DOC MAT Longitudinal Report by Calendar Year: 1/1/2021-12/31/2021

2021: MAT Treatment Type by Month\* | N = 1308

MAT Treatment Type Community Prescriber OOC Inducted Maintained in Facility (Community Prescriber)



\*MAT reporting began September 1, 2018. Individuals who received MAT treatment for multiple months are recorded for each month in which they received treatment for the calendar year reported. See page 2 of the report for definitions of the MAT treatment types.

396

## VT DOC MAT Longitudinal Report by Calendar Year: 1/1/2022 - 12/31/2022

2022: MAT Treatment Type by Month\* | N = 1475

MAT Treatment Type Community Prescriber DOC Inducted Maintained in Facility (Community Prescriber)

398 395 400 382 incarcerated individuals 378 377 372 have received MAT treatment to date in 2022 300 The trend from 2019-2021 continues so far in 2022. 224 220 212 205 202 • Of those beginning MAT each 200 month, 46% had a prescription from a Community Prescriber and 54% were DOC Inducted. 100 • The majority of those receiving 58 48 MAT each month were 47 56 56 54 50 51 49 50 41 37 Maintained in Facility 28 26 (Community Prescriber or DOC March Inducted). January February April May June July August

> \*MAT reporting began September 1, 2018. Individuals who received MAT treatment for multiple months are recorded for each month in which they received treatment for the calendar year reported. See page 2 of the report for definitions of the MAT treatment types.

403

228

39 43

December

405

217

October

229

46 46

November

399

225

52

September

385

### VT DOC MAT Longitudinal Report by Calendar Year: 1/1/2023 - 12/31/2023

2023: MAT Treatment Type by Month\* | N = 1594

MAT Treatment Type Community Prescriber ODC Inducted Maintained in Facility (Community Prescriber) Maintained in Facility (DOC Inducted)



\*MAT reporting began September 1, 2018. Individuals who received MAT treatment for multiple months are recorded for each month in which they received treatment for the calendar year reported. See page 2 of the report for definitions of the MAT treatment types.

### 1594

incarcerated individuals have received MAT treatment to date in 2023

The trend from 2019-2022 continues so far in 2023. • Of those beginning MAT each month, 46% had a prescription from a Community Prescriber and 54% were DOC Inducted. • The majority of those receiving MAT each month were Maintained in Facility (Community Prescriber or DOC Inducted).

### VT DOC MAT Longitudinal Report by Calendar Year: 1/1/2024 - 12/31/2024

2024: MAT Treatment Type by Month\* | N = 1737

MAT Treatment Type Community Prescriber ODC Inducted Maintained in Facility (Community Prescriber) Maintained in Facility (DOC Inducted)

incarcerated individuals have received MAT treatment to date in 2024

1737

500

400

The trend from 2019-2023 continues so far in 2024. <sup>300</sup> • Of those beginning MAT each month, 46% had a prescription from a Community Prescriber <sup>200</sup> and 54% were DOC Inducted. <sup>200</sup> • The majority of those receiving MAT each month were <sup>100</sup> MAT each month were <sup>100</sup> Maintained in Facility (Community Prescriber or DOC Inducted). <sup>0</sup>

