

CommStat UVM / DOC October 26, 2023

DOC / UVM | CommStat | Page 1

Overview

- 1. DOC Stats
- 2. PRIN Overview
- 3. Major PRIN Data Points for DOC
- 4. New Initiatives & Future of PRIN
- 5. Discussion

Overview

- DOC housed within Agency of Human Services
- Unified System
 - Detention / sentenced / community supervision
- Facilities:
 - 6 in-state facilities
 - 5 men's facilities
 - 1 women's facility
 - lout-of-state men's facility
- Probation & Parole:
 - 12 district offices
- Training: Vermont Correctional Academy
- Budget: **\$200M** (98% General Fund)
- Staff: **1000**



DOC/UVM|CommStat|Page 4

Additional detailed data reports available at: https://doc.vermont.gov/content/reports-and-data

DOC Population Statistics

Custody Status

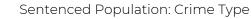
- Total incarcerated population: **1400**
- Detainees: **538**
- Supervised individuals: **3797**
- Out of State: 126

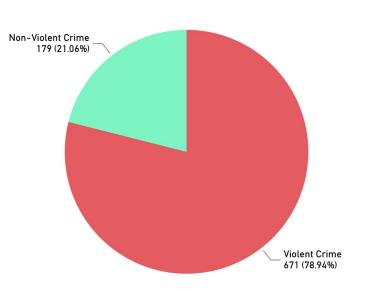
Demographics

- Male: **1280**
- Female: 101
- Transgender or other: **19**

Charges

• Held for a serious felony: **80%**







DOC Population Statistics: Health

Medication Trends

- Population receiving medication: 90%
- Receiving psychotropic medications: **70%**
- Average number of medications: 5.5
- Receiving Medication for Opioid Use Disorder (MOUD): **55-60%**

Health Trends

- **1,000** individuals w/ diagnosed chronic illness
 - **90%** of the average daily incarcerated population
 - **47% increase** from 2015 to 2022
- Total ED visits by incarcerated individuals in FY22: 354
- Deaths in custody since January 1, 2023: 9





Prison Research Innovation Network University of Vermont

Prison Research and Innovation Network Vermont Prison Climate Surveys: 2022

Legislative Testimony House Committee on Corrections and Institutions January 20, 2023

go.uvm.edu/justiceresearch

Abigail Crocker, Statistics

Kathy Fox, Sociology



THE UNIVERSITY OF VERMONT JUSTICE RESEARCH INITIATIVE

PRIN Research

Data-driven: understand the issues & measure the impact of innovations

- Independent research partner
- Community-engaged
- Mixed–methods
 - Focus groups, interviews, field notes
 - Surveys, administrative data







Prison Research and Innovation Network

Despite their scale and impact, prisons are among the least transparent and most understudied public institutions in the country.

- The US incarcerates more people than any other country in the world*.
- Structurally marginalized people are overrepresented in carceral settings*.
- · Health harms of incarceration are significant*.

*APHA Policy Statement 202117: Advancing Public Health Interventions to Address the Harms of the Carceral System

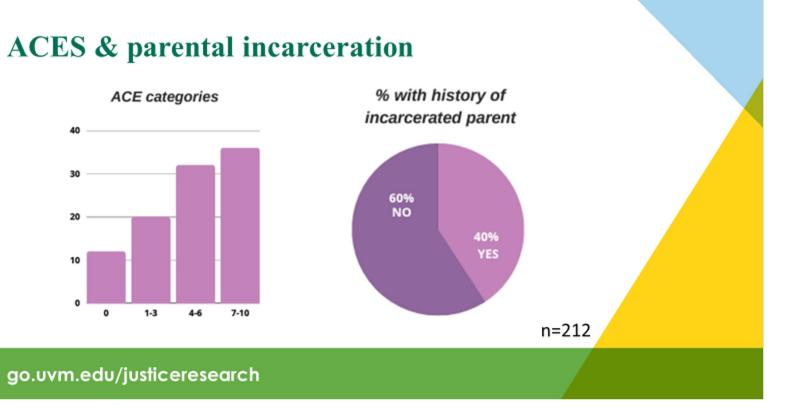
go.uvm.edu/justiceresearch



Pilot Facility – Southern State Correctional Facility



go.uvm.edu/justiceresearch





Prison Research – 2022 Survey Results

Summary results report, key findings 2022 vs 2021

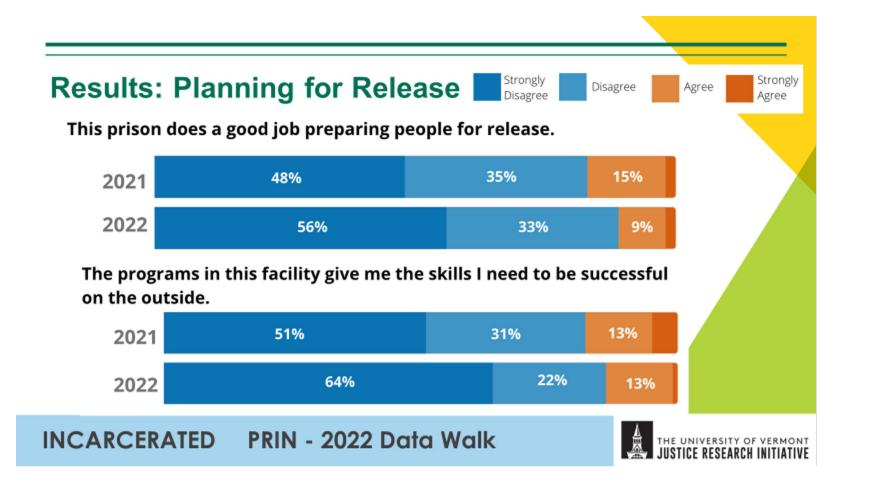
- Staff priority areas
- 1. Staffing
- 2. Job Satisfaction
- 3. Health and Wellbeing

Incarcerated priority areas

- 1. Planning for release
- 2. Healthcare services
- 3. Commissary
- 4. Prison Activities

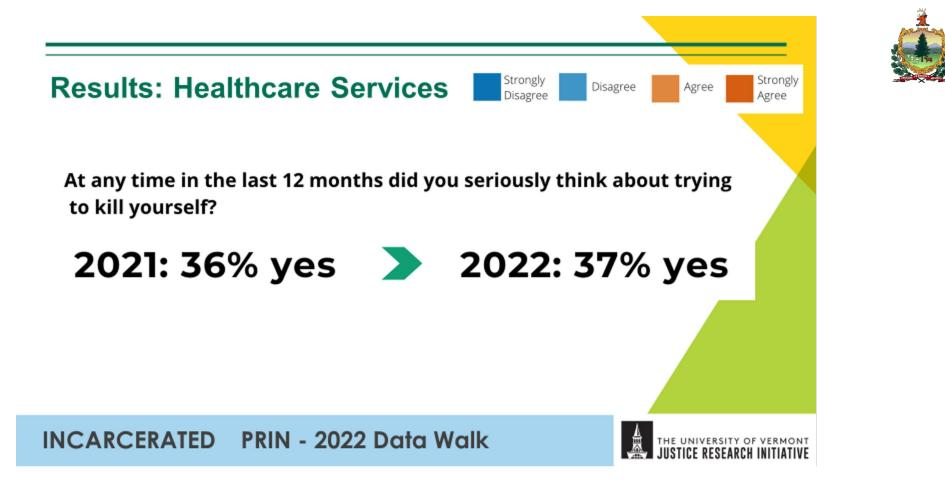







Strongly Strongly **Results: Healthcare Services** Disagree Agree Disagree Agree I get the medical treatment I need in this prison, when I need it. 30% 34% 31% 2021 2022 54% 15% 30% I get the mental health care/treatment I need in this prison, when I need it. 2021 36% 33% 27% 21% 2022 53% 24% INCARCERATED PRIN - 2022 Data Walk THE UNIVERSITY OF VERMONT







Thank you!

Full & summary survey results available online:

go.uvm.edu/justiceresearch





PRIN Research

Data-driven: understand the issues & measure the impact of innovations

- Independent research partner
- Community-engaged
- Mixed–methods
 - Focus groups, interviews, field notes
 - Surveys, administrative data



Major PRIN Data Points

Health & Wellbeing

- "I receive better medical care in this prison than I did on the outside."
 - Strongly disagree/disagree: **90%**
- "I have access to activities that promote well-being and growth."
 - Strongly disagree/disagree: 84%

Idle Time

- "There are a lot of times when there is nothing productive (or meaningful) for me to do."
 - Strongly agree/agree: **85%**

Preparation for Reentry

- "This prison does a good job preparing people for release."
 - Strongly disagree/disagree: 89%
- "The programs in this facility give me the skills I need to be successful on the outside."
 - Strongly disagree/disagree: 86%

Divergent Perspectives on MAT

- "The MAT program has had a positive effect on the prison."
 - Incarcerated population strongly agree/agree: 64%
 - Staff strongly disagree/disagree: **79%**



MOUD Divergence: Deep Dive

Drivers:

- Cultural differences
- Facility operations
 - Delivery mechanism
- Diversion



New Initiatives (1/3)



Extend Medicaid into Correctional Facilities

- <u>Reentry Act of 2023</u> (S. 1165/H.R. 2400)
- 1115 CMS Waiver (see <u>full state list</u>)
 - VTDigger: '<u>Vermont officials seek Medicaid benefits for incarcerated people, but</u> federal approval could be a long time coming' (October 13, 2023)

PRIN Intersections

- Preparation for Reentry
 - Building successful pipelines back to the community
- Health & Wellbeing
 - Expanded medical services that better match community standards

New Initiatives (2/3)



Partnership with Community College of Vermont (CCV)

- Free community college for all incarcerated individuals & staff
- Supported \$4.5M earmark from Senator Sanders
- Classes began Fall 2023

PRIN Intersection

- Preparation for Reentry
 - Predicates for success: housing and income
 - Meeting Vermont's acute workforce needs (vocational training)
- Idle Time
 - Better tailor services to population

New Initiatives (3/3)



Peer Coaching via Turning Point / Recovery Partners of Vermont

- <u>Record fatal overdoses</u> in Vermont (115 YTD)
- DOC scaling Rutland pilot statewide
- Blur boundaries between carceral system and Vermont's communities
 - Infuse community resources into corrections

PRIN Intersection

- Health & Wellbeing
 - Responsive to needs raised in ICAs
- Preparation for Reentry
 - Bridge gaps in connecting to treatment post-incarceration
- Idle Time
 - Groups up and running at SSCF

PRIN: Next Steps

Survey Scaling

- Statewide rollout
 - Frequency: 2-3 facilities/year

Executive Committee / Advisory Body

• "Brain trust"





Questions?

DOC / UVM | CommStat | Page 26

Contact:



DOC

 Isaac Dayno, Executive Director for Policy (802) 793-4392 • <u>isaac.dayno@vermont.gov</u>

UVM

- Kathy Fox, Professor of Sociology (802) 656-2170 • kathy.fox@uvm.edu
- Abby Crocker, Associate Professor of Statistics (802) 656-3089 • <u>abigail.crocker@uvm.edu</u>