## In-State Incarcerated Individuals Release Report 1/1/2021-8/31/2021

This report includes all incarcerated individuals who have been released from <u>Vermont in-state correctional facilities for the date range listed above.</u> An individual may be incarcerated more than once during this time; moreover, multiple releases for the same arrest are not included in this report. Only incarcerated individuals' first release is included in the report. See below and the next page for an explanation of the information contained in this report.

### **Releasing Individuals from Incarceration:**

Convicted individuals are sentenced to serve a minimum and maximum term by the court for each crime they commit. Individuals may be housed past their minimum release date but must be released by their maximum release date. Individuals with a "sentenced only" booking status (without detained, hold status) are eligible for release by the authority of the Commissioner of Corrections. All other booking statuses require action by another authority (such as the court) for release. See below for explanations of why an individual might be released from incarceration and the booking status(es) to which this reason might apply.

**Bail Paid:** Released from incarceration due to paying required bail amount (Detained status)

**Court Order:** Released from incarceration by authority of the court (Detained status)

Reached Maximum Release Date: Reached maximum release date and is released into the community, no longer under DOC supervision (Sentenced & Detained statuses)

Released to Community Supervision: Released from incarceration, but still supervised by the DOC via a probation & parole office (Sentenced & Detained statuses)

Released to US Marshals/Other State: Released to US Marshals/other authority (Hold Status)

## In-State Incarcerated Individuals Release Report 1/1/2021-8/31/2021

This report includes all incarcerated individuals who have been released from <u>Vermont in-state correctional facilities for the date range listed above.</u> An individual may be incarcerated more than once during this time; moreover, multiple releases for the same arrest are not included in this report. Only incarcerated individuals' first release is included in the report. See below and the next page for an explanation of the information contained in this report.

### **Booking Statuses:**

The following list describes the booking status for individuals incarcerated in VT correctional facilities (either in-state or out-of-state). Booking Status indicates the individual's circumstance relative to their court case.

#### **Sentenced Statuses:**

- Sentenced: convicted of crime(s)

-Sentenced/Detained: convicted of crime(s) and held pre-trial for other crime(s)
-Sentenced W/Hold: convicted of crime(s) and held for US Marshals or other jurisdiction
-Sentenced/Detained W/Hold: (rare) convicted of crime(s), held pre-trial for other crime(s), and held for US Marshals or other jurisdiction

#### **Detained Statuses:**

-Detained: awaiting conviction for crime(s)

-Detained W/Hold: awaiting conviction for crime(s) and held for US Marshals or other jurisdiction

#### **Hold Status:**

Hold: being held for US Marshals or other jurisdiction

NOTE: Individuals in each booking status are considered in the custody of the Commissioner of Corrections. The Commissioner has authority to make release decisions for incarcerated individuals with a "sentenced only" booking status consistent with the law and taking public safety into consideration. All other booking statuses require action by another authority (e.g. the court), to release a person from incarceration.

### **Crime Types:**

Incarcerated individuals are classified into different Crime Types based on the most serious crime for which they are sentenced, detained, or held. For example, 01:Fel./Serious. The number (e.g., 01) indicates the severity of the crime ranked from 01-11 from most severe to least severe. Next, the Crime Type displays whether the most serious crime was a felony (Fel.) or misdemeanor (Misd.). Finally, the category of crime is provided (e.g., Serious). See below for examples of each Crime Type. Each individual is counted once in the crime type data.

#### **Crime Type Examples:**

**01:Fel./Serious:** Aggravated Assault, Aggravated Sexual Assault, Murder **02:Fel./Person:** Assault and Robbery, Lewd and Lascivious

**03:Fel./Property:** Burglary Occupied, Grand Larceny, Arson

**04:Fel./Drug:** Dealing, Trafficking, Possession and Sale

**05:Fel./MotorV:** DUI 3 or more

**06:Fel./Other:** Obstruction of Justice, Fugitive

**07:Misd./Person:** Domestic Assault, Simple Assault

**08:Misd./Property:** Unlawful Trespass, Retail Theft

**09:Misd./Drug:** Possession of drugs

**10:Misd./MotorV:** Careless and Negligent Operation

11:Misd./Other: Violations Conditions of Release

## VT DOC: In-State Incarcerated Individuals Release Report 1/1/2021- 8/31/2021

This report includes all incarcerated individuals who have been released from <u>Vermont in-state correctional facilities for the date range listed above.</u> An individual may be incarcerated more than once during this time; moreover, multiple releases for the same arrest are not included in this report. Only incarcerated individuals' first release is included in the report. See below and the next page for an explanation of the information contained in this report.

#### **Race Data:**

In this report, race data are categorized as follows:
-American Indian/Alaskan Native: "AmerIndian/ AlaskanNative"
-Asian/ Pacific Islander: "Asian/ PacIslander"
-Black or African American: "Black"
-White: "White"
-Some Other Race/ Unknown: "Other/ Unknown"

Some race categories are combined due to the low number of individuals who identify with these races. In some instances, individuals who identify as American Indian/Alaskan Native, Asian, Black or African American, and/or Pacific Islander were combined and indicated by the acronym "BIPOC", which means Black, Indigenous, and people of color. Some Other Race and Unknown were collapsed as neither provide information of the race with which the individual identifies.

Hispanic, Latino, or Spanish Origin is captured with a separate yes/no identification.

Both Race and Hispanic, Latino, or Spanish Origin require a selection.

#### **Gender Data:**

In this report, gender data are categorized as follows:

-Cisgender Female: Sex female, identifies female ("Female")

-Cisgender Male: Sex male, identifies male ("Male")

-Transgender Female: Sex male, identifies female ("Transgender")

-Transgender Male: Sex female, identifies male ("Transgender")

-Intersex: A term referring to people who have physical markers that differ from the medical definitions of male or female ("Intersex")

-Other: Individuals who do not identify with any of the above gender categories ("Other")

NOTE: Transgender Female, Transgender Male, and Other were combined into one category: "Transgender/Other" for this report due to low numbers of individuals who identify with these genders. When applicable, Unknown was also added to this category. For more information regarding Gender Identification, Care, and Custody for all Vermont incarcerated individuals (in-state and out-of-state), see <a href="DOC Directive 423.01">DOC Directive 423.01</a>: Gender Identification, Care, and <a href="Custody (hyperlinked here">Custody (hyperlinked here)</a>.

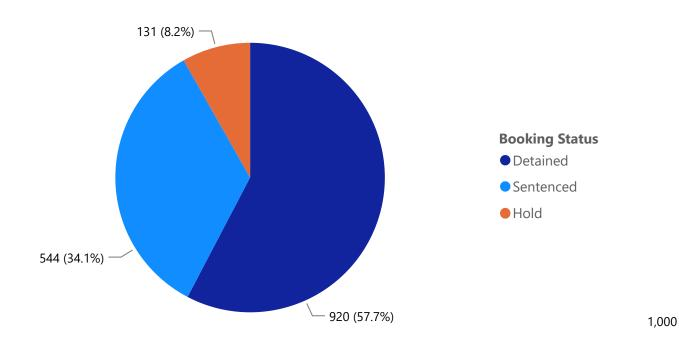
## VT Department of Corrections: Release Report

## **Individuals Released**

This section of the report includes the number of individuals who have been **released from Vermont in-state correctional facilities.** Some individuals were released multiple times during this time period. The following section (pages 5-7) of this report contain information for only their first release.

# VT DOC: In-State Incarcerated Individuals Release Report 1/1/21-8/31/21 Individuals Released

Individuals Released by Booking Status (N=1,595)



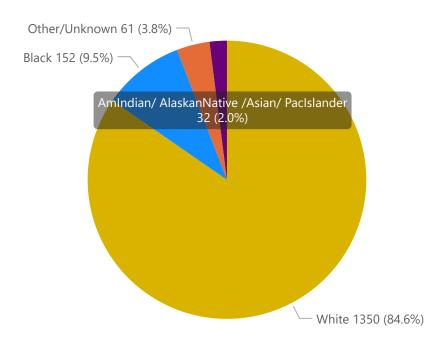
Total individuals were released from VT in-state correctional facilities so far this calendar year:

920 had a **Detained** status

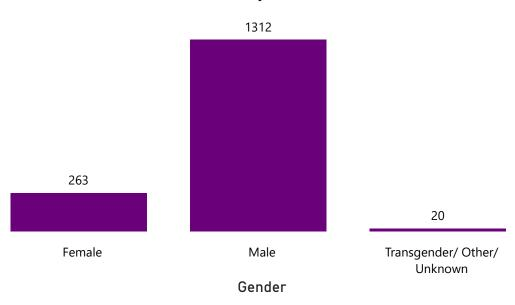
544 had a Sentenced status

131 had a Hold status

#### Individuals Released by Race (N=1,595)



#### Individuals Released by Gender (N=1,595)

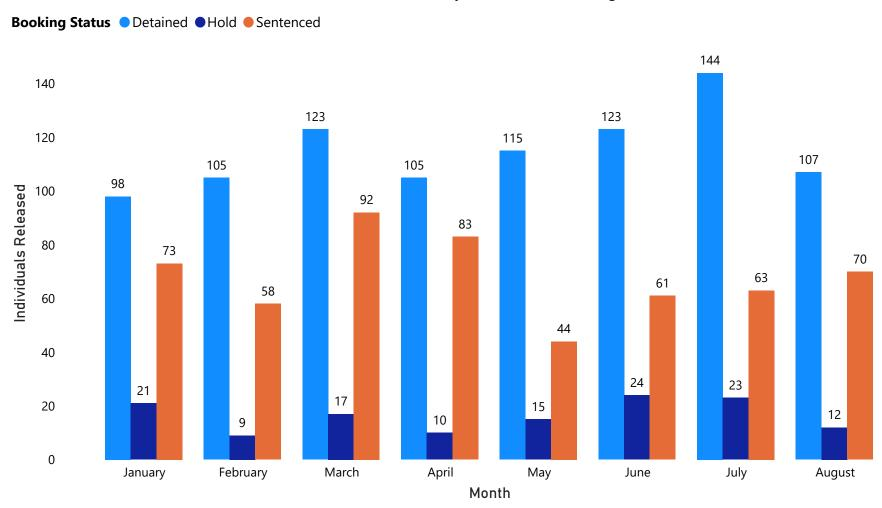


500

0

## In-State Incarcerated Individuals Release Report 1/1/21-8/31/21 Individuals Released

Incarcerated Individuals Released by Month and Booking Status (N=1,595)



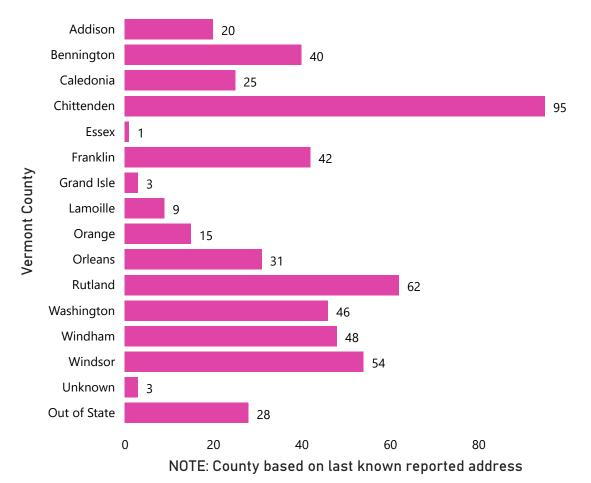
1595

Total incarcerated individuals were released from VT in-state correctional facilities so far this calendar year:

192 individuals were released in January
172 individuals were released in February
232 individuals were released in March
198 individuals were released in April
174 individuals were released in May
208 individuals were released in June
230 individuals were released in July
189 individuals were released in August

Note: These release numbers only include <u>in-state incarcerated individuals</u> released during this time. Some individuals were released multiple times during this time period. However, only the month of their first release was included in this graphic.

#### Sentenced Only Population: Release by County (N=522)



## Sentenced only (no detained, hold status) individuals were released so far this calendar year

These were derived from:

1595 Total incarcerated individuals released544 Individuals with a sentenced status were released

522 Sentenced only individuals (no detained, hold status) were released

# VT Department of Corrections: **Sentenced Only** Population Releases 1/1/21-8/31/21

#### Sentenced Only Population: Release Reasons by Crime Type (N=522)

Release Reason	Community Supervision		Reached Max Release Date		Total	
Crime Type	Count	%	Count	%	Count	%
01:Fel./Serious	128	24.5%	21	4.0%	149	28.5%
02:Fel./Person	29	5.6%	2	0.4%	31	5.9%
03:Fel./Property	76	14.6%	16	3.1%	92	17.6%
04:Fel./Drug	22	4.2%	8	1.5%	30	5.7%
05:Fel./MotorV	43	8.2%	7	1.3%	50	9.6%
06:Fel./Other	6	1.1%	6	1.1%	12	2.3%
07:Misd./Person	28	5.4%	22	4.2%	50	9.6%
08:Misd./Property	9	1.7%	11	2.1%	20	3.8%
09:Misd./Drug	5	1.0%	2	0.4%	7	1.3%
10:Misd./MotorV	40	7.7%	19	3.6%	59	11.3%
11:Misd./Other	11	2.1%	11	2.1%	22	4.2%
Total	397	76.1%	125	23.9%	522	100.0%

#### <u>Crime Type Examples:</u>

01:Fel./Serious: Aggravated Assault, Aggravated Sexual Assault, Murder

02:Fel./Person: Assault and Robbery, Lewd and Lascivious 03:Fel./Property: Burglary Occupied, Grand Larceny, Arson 04:Fel./Drug: Dealing, Trafficking, Possession and Sale

05:Fel./MotorV: DUI 3 or more

06:Fel./Other: Obstruction of Justice, Fugitive

07:Misd./Person: Domestic Assault, Simple Assault 08:Misd./Property: Unlawful Trespass, Retail Theft

09:Misd./Drug: Possession of drugs

10:Misd./MotorV: Careless and Negligent

Operation

11:Misd./Other: Violations Conditions of Release

## VT Department of Corrections: Release Report

## **Total Releases & Repeat Individuals**

This section of the report includes information for those who have been **released from Vermont** in-state correctional facilities <u>multiple times</u> this year.

The following section (pages 9-11) of this report contain information for:

- Total releases from incarceration during the above date range, including repeat individuals ("Total Releases"); and
- -Individuals who have been released multiple times, either for the same arrest or new arrest charges ("Repeat Individuals").

## VT DOC: In-State Incarcerated Individuals Release Report 1/1/21-8/31/21 **Total Releases**

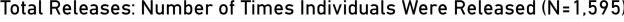
1595

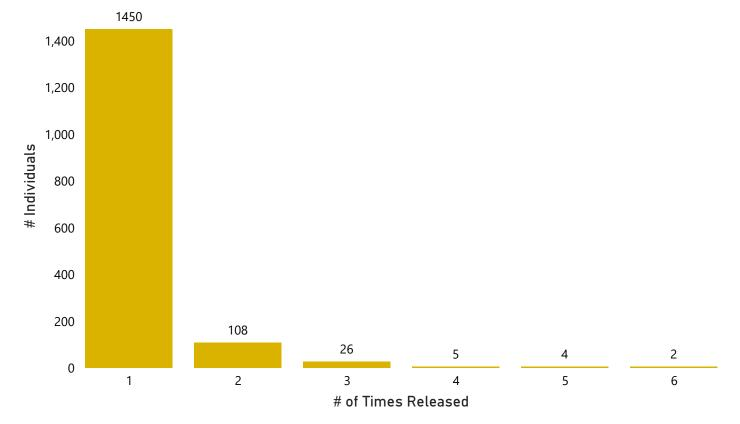
Total Individuals Released from Incarceration

1796

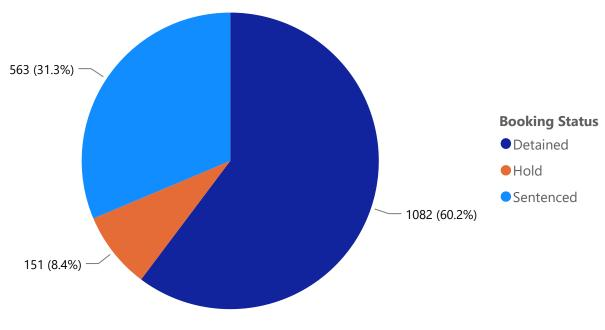
Total Releases from Incarceration

Total Releases: Number of Times Individuals Were Released (N=1,595)





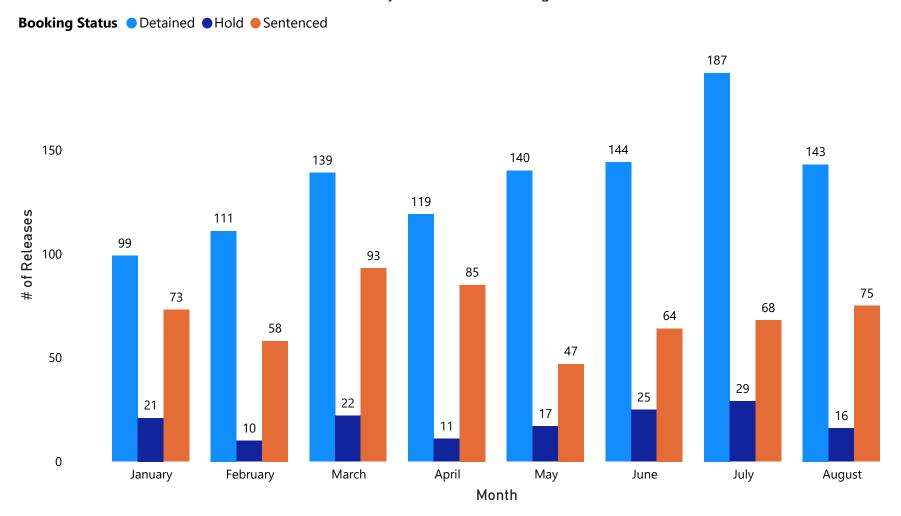
Total Releases by Booking Status (N=1,796)



## In-State Incarcerated Individuals Release Report 1/1/21-8/31/21

## **Total Releases**

Total Releases by Month and Booking Status (N=1,796)



1796

Total releases from VT in-state correctional facilities so far this calendar year

193 releases occurred in January

179 releases occurred in February

254 releases occurred in March

215 releases occurred in April

204 releases occurred in May

233 releases occurred in June

284 releases occurred in July

234 releases occurred in August

Note: This graphic indicates the number of releases from *in-state correctional facilities* during this period. Some individuals were released more than once during this time period, so this depicts number of releases but NOT the number of individuals released.

# VT DOC: In-State Incarcerated Individuals Release Report 1/1/21-8/31/21 Repeat Individuals

144

Individuals Were Released More than Once

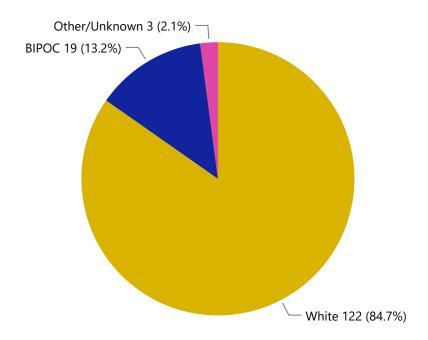
112

Individuals who COMMITTED NEW CRIME(S) Were Released More than Once

32

Individuals who were RETURNED FOR THE SAME CRIME(S) Were Released More than Once

### Repeat Individuals Released by Race (N=144)



#### Repeat Individuals Released by Gender (N=144)

100

50

0

